

BELGIUM FACT SHEET

LATEST STATISTICS FOR THE NATIONAL SPORT AND PHYSICAL ACTIVITY LABOUR MARKET

PUBLISHED IN DECEMBER 2022



Co-funded by the European Union

Low

Medium

High

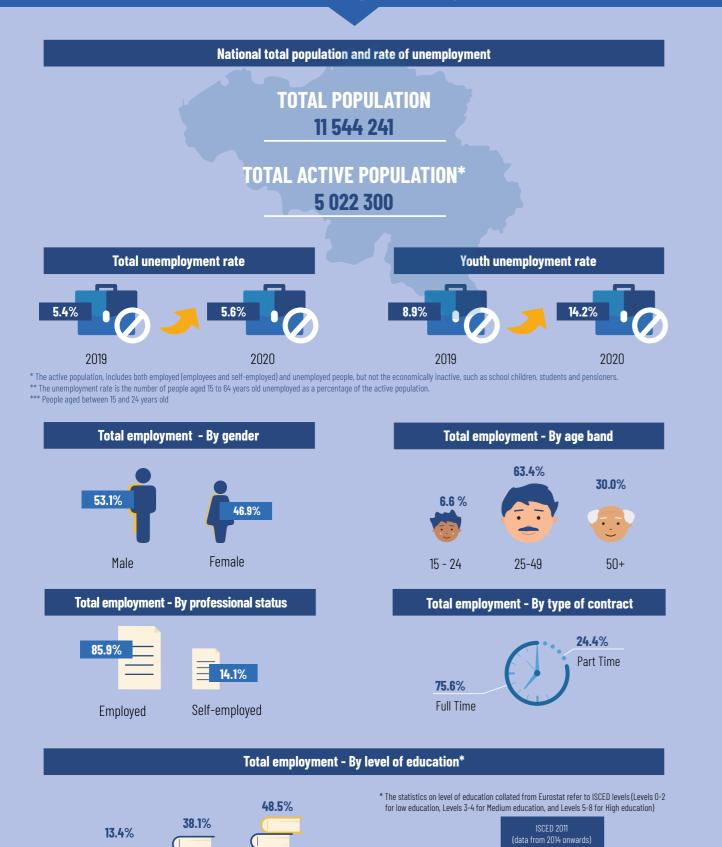
BELGIUM AND ITS LABOUR MARKET

2

THE SPORT AND PHYSICAL ACTIVITY SECTOR AND ITS NATIONAL LABOUR MARKET

(From 2011 to 2020 - Latest official statistics available for the sector

Source: Eurostat (2019 and 2020)



Low education

High education

Medium education

Levels 0-2

Levels 3-4

Levels 5-8

This part of the fact sheets which gathers 3 distinctive sections presents the main findings from the analysis of the latest official statistics collated at the national level through National Statistics Offices (NSO) and Eurostat. For the purpose of the factsheet, national statistics are provided only for the period from 2011 to 2020 to underline tendencies and realities.

The year 2020 saw a sudden, unexpected and severe pandemic starting in March and the whole society all over the world has been directly impacted by Covid-19 including the sport sector. It was then decided to also make a specific focus on the variation of the national sport labour market from 2019 to 2020 (when possible with the available data).

Statistics for the year 2021 have not yet been made available due to a change of research methodology. This fact sheet gathers the latest available statistics for the sport labour market. EOSE ambition is to produce such fact sheet on an annual basis.

Research Methodology

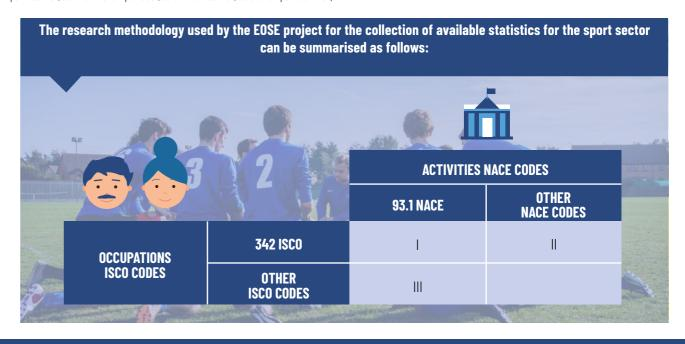
Scope: the widest sport and physical activity sector defined by the Council of Europe (2001) as "all forms of physical activity which, through casual or organised participation, aim at expressing or improving physical fitness and mental well-being, forming social relationships or obtaining results in competition at all levels". In this fact sheet we are using the word "sport" having the meaning of the broad sector of "sport and physical activity".

To summarise our statistical definition for the sport labour market, the ambition of the work carried out was to liaise with Eurostat and National Statistics Offices (NSO) to collate all official statistics available on the number of:

- professional athletes, coaches (Box I on the summary chart below)
- 93.1), e.g. managers (Box III on the summary chart below)
- codes), e.g. a fitness instructor working in a hotel (Box II on the summary chart below)

* ISCO - "The international standard classification of occupations". ISCO divides jobs into 10 major groups of occupations and sport specific occupations are listed under ISCO3 Technicians and associate professionals and more precisely under the sub-group ISCO 342 Sport and Fitness Workers (3421 - Athletes and Sports Players; 3422 - Sports Coaches, Instructors and Officials; 3423 - Fitness and Recreation Instructors and Programme Leaders).

** NACE - "Statistical classification of economic activities in the European Community". NACE is a basically four-digit classification providing the framework for collecting and presenting a large range of reliable and comparable statistical data according to economic activity. The codes under NACE 93.1 (Sport activities) define the organisations whose main business is the provision of sport (93.11 Operation of sports facilities; 93.12 Activities of sport clubs; 93.13 Fitness facilities; 93.19 Other sports activities).



• Persons having a sport and fitness occupation (ISCO 342*) in an organisation whose main business is the provision of sport (NACE 93.1*), e.g.

· Persons having a non-sport and fitness occupation (Other ISCO codes) in an organisation whose main business is the provision of sport (NACE

Persons having a sport and fitness occupation (ISC0 342) in an organisation whose main business is not the provision of sport (Other NACE)

Source: Eurostat and National Statistics Offices (2011 - 2021)

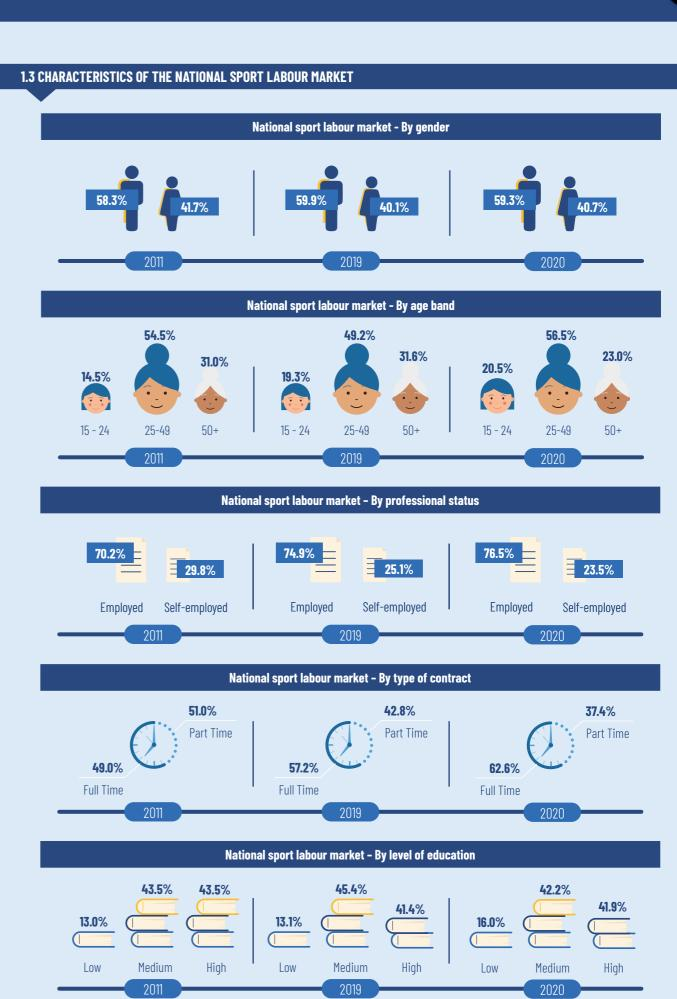
1.1 SIZE OF THE NATIONAL SPORT LABOUR MARKET National sport labour market (= Total sport employment) +26.9% +15.1% -7.1% 2011 2019 2020 2021 18 9 3 2 24 024 27 664 25 700 (only statistic available for 2021) • Top 4 countries (representing 59.6% of the European sport labour market in 2020) 24% 13.5% 11.5% 10.6% The national sport labour market as a share of total national employment 2011 2019 2020 +0.08pp* +0.08pp* 0.42% 0.50% 0.58% (increase of +19.0%) (increase of +15.8%) • Top 3 countries in 2020 **1.30%** 1.60% 1.39% *percentage point 1.2 MAIN FINDINGS ON THE POTENTIAL IMPACT OF COVID-19 ON THE NATIONAL SPORT LABOUR MARKET (variation from 2019 to 2020) **YEAR 2019** TO **YEAR 2020** National sport labour market (variation from 2019 of 2020) National sport labour market youth workers (under 25) National sport labour market part National sport labour market female time workers workers +99 7% National sport labour market

National sport labour market - Workers with no or low qualification





self-employed workers



ISC0 342 Sport and fitness workers comprises ISC0 3421 - Athletes and Sports Players; ISC0 3422 - Sports Coaches, Instructors and Officials; ISC0 3423 - Fitness and Recreation Instructors and Programme Leaders.


Source: Eurostat and National Statistics Offices (2011 - 2020)

2.1 TOTAL NUMBER OF PEOPLE HAVING A SPORT AND FITNESS OCCUPATION - ISCO 342

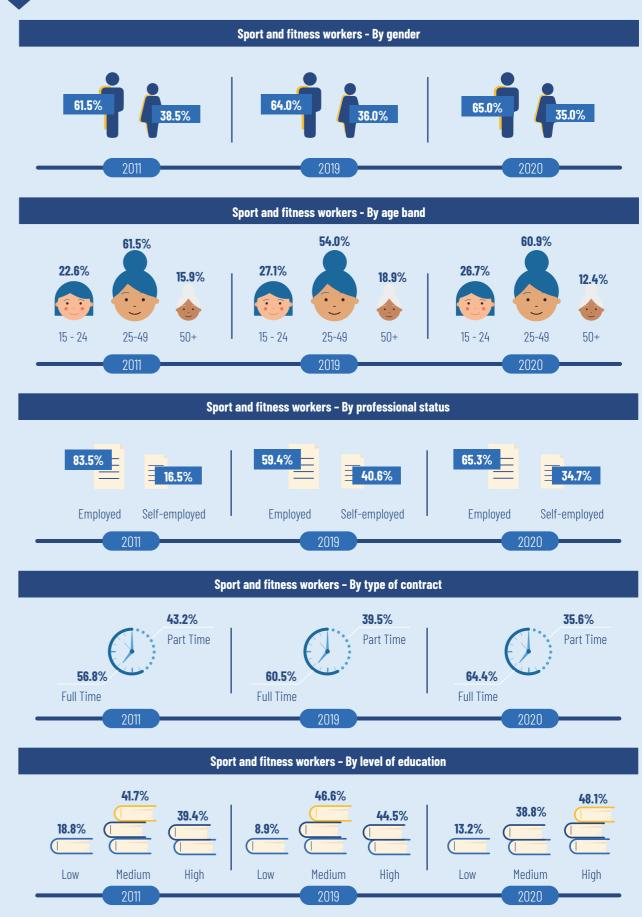


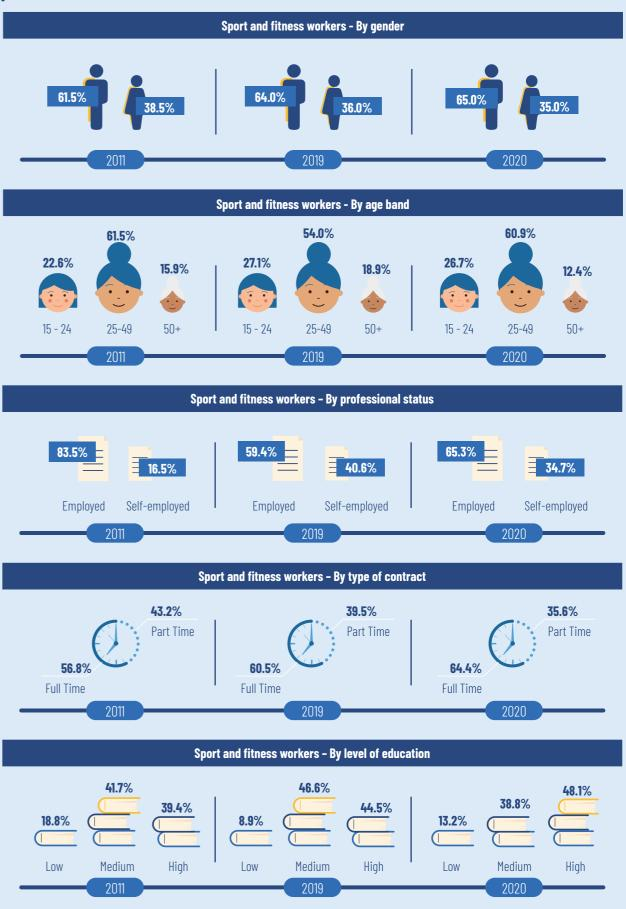
11	Athletes and Sports Players - ISCO 3421	16.6 %
B	Sports Coaches, Instructors and Officials - ISCO 3422	54.3 %
\mapsto	Fitness and Recreation Instructors and Programme Leaders - ISCO 3423	29.1 %

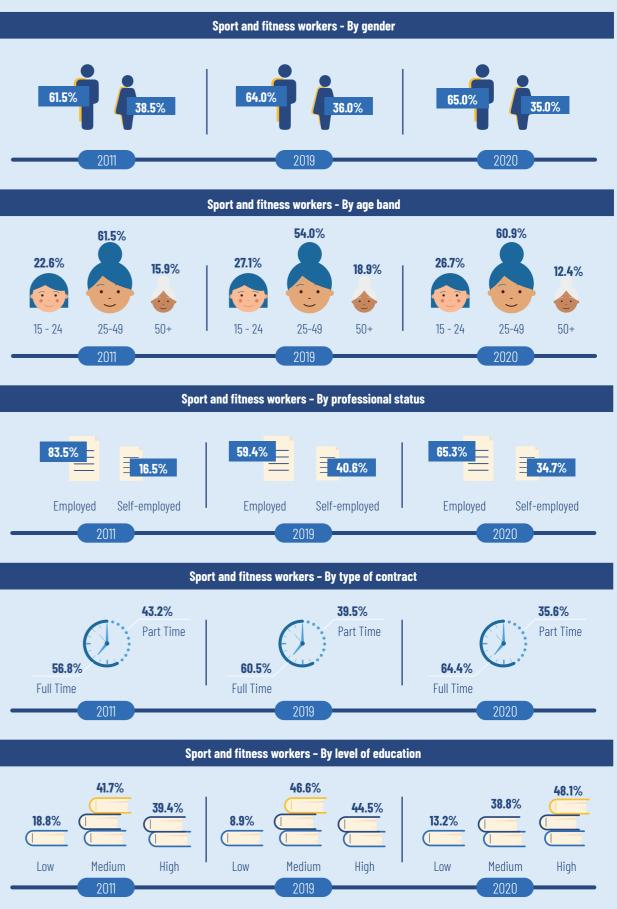
2.2 MAIN FINDINGS ON THE POTENTIAL IMPACT OF COVID-19 ON SPORT AND FITNESS WORKERS (variation from 2019 to 2020)

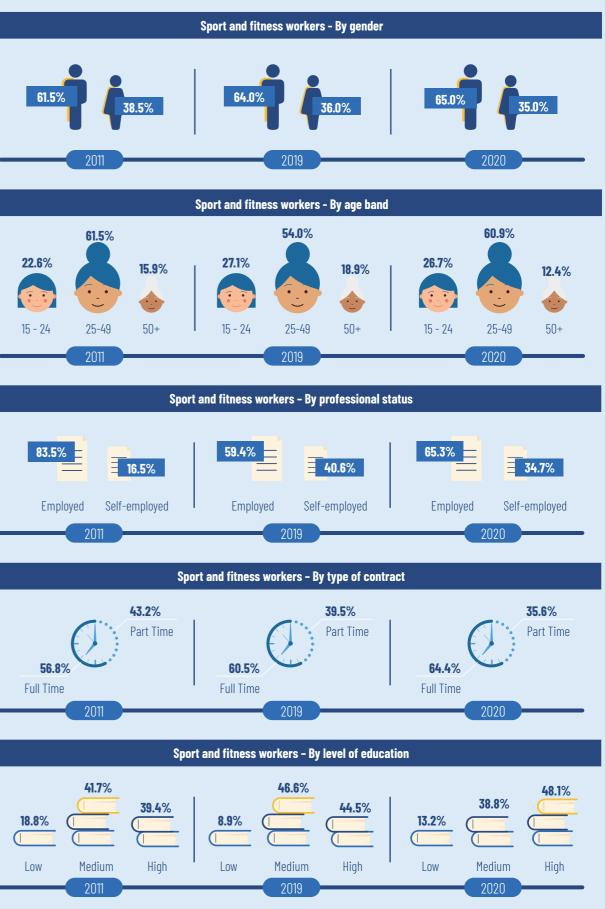


2.3 CHARACTERISTICS OF PEOPLE HAVING A SPORT AND FITNESS OCCUPATION - ISCO 342









.

NACE 93.1 (Sport activities) includes all organisations whose main business is the provision of sport (93.11 Operation of sports facilities; 93.12 Activities of sport clubs; 93.13 Fitness facilities; 93.13 Other sports activities).

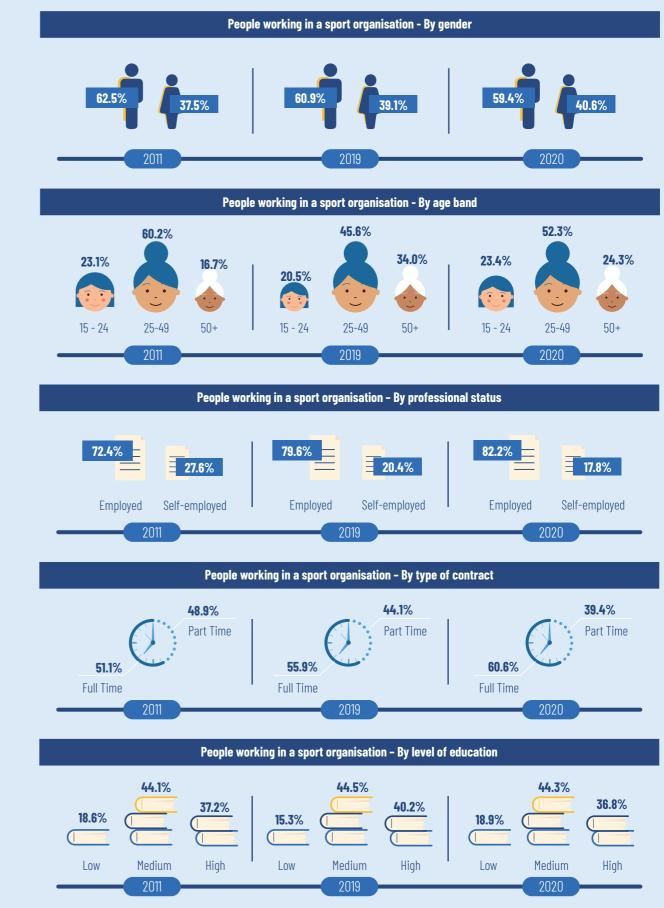
Source: Eurostat and National Statistics Offices (2011 - 2020)

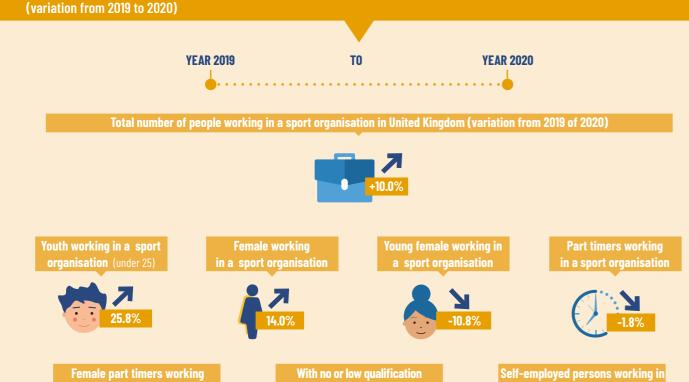
3.1 TOTAL NUMBER OF PEOPLE WORKING IN A SPORT ORGANISATION - NACE 93.1





3.3 CHARACTERISTICS OF PEOPLE WORKING IN A SPORT ORGANISATION (NACE 93.1)

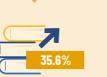




3.2 MAIN FINDINGS ON THE POTENTIAL IMPACT OF COVID-19 ON PEOPLE WORKING IN A SPORT ORGANISATION IN UNITED KINGDOM







working in a sport organisation





THE OVERALL AMBITION

The overall ambition of EOSE and its networks of members and partners all over Europe is to collate, analyse and publish new knowledge and latest statistics about the European sport labour market on an annual basis.

To make an impact on the overall sector and allow it to unlock its recognised and growing potential to improve peoples' lives and have an impact on health, employment and the economy in Europe, it is necessary to have a precise idea of the size and characteristics of the current labour market, as well as information about its evolutions and tendencies. And this is even more important to get such information now with the overall EU and national contexts, and following the worldwide unexpected and sudden pandemic which has impacted our sector.

The ambition of this factsheet is to publish latest official statistics about the size and evolution of the national sport labour market but also to breakdown these statistics by gender, age, level of education, type of employment (employed or self-employed) and type of working contract (full-time or part time) to get a better understanding of the realities and tendencies.

It is important to underline that the content of this annual factsheet is the best information available and should not necessary be seen as the exact reality of the sector. The ambition of such ongoing work is to publish a maximum of available official statistics at the European and national level to underline main findings and tendencies and to help create policy discussions, concrete impact and potential collaborations through the sector.

Various sources such as Eurostat and National Statistics Offices (NSO) have been used to develop this fact sheet which means methodologies of collection might differ slightly in some cases and statistics should be considered carefully.

The fact sheet is a summary paper so it doesn't gather all available data collected by EOSE about the European sport labour market.

We invite you to visit EOSE website (<u>www.eose.org</u>) if you are willing to consult more detailed information about the sport labour market at both the European and national level. National fact sheets have been developed for each of the 27 EU Member States as well as for the United Kingdom.

CONTACT DETAILS



⊃) EOSE

1, Grande rue des Feuillants 69001 Lyon France

Email: eosesec@eose.org / Tel: 0033 (0) 437 431 939



<u>www.eose.org</u>



Co-funded by the European Union

Funded by the European Union. Views and opinions expressed are however those of the author(s) only and do not necessarily reflect those of the European Union or the European Education and Culture Executive Agency (EACEA). Neither the European Union nor EACEA can be held responsible for them.